



### MNR DENTAL COLLEGE AND HOSPITAL

"NAAC ACCREDITED"

(Recognized by HM & FW, Govt. of India & Affiliated to KNR University of Health Sciences)

MNR Nagar, Narsapur Road, Fasalwadi, Sangareddy 502294

# INFORMATION ON EXAMINATION REFORMS



# MNR DENTAL COLLEGE AND HOSPITAL

"NAAC ACCREDITED"

(Recognized by MH&FW, Govt. of India & Affiliated to KNR University of Health Sciences)

MNR Nagar, Narsapur Road, Fasalwadi, Sangareddy 502294

Ph: (08455) 230675, 233333, Mobile: 8500056668, Fax: (08455)230533/230555/230699

E-mail: mnrdc@mnrindia.org; Website: www.mnrindia.org

## **EXAMINATION REFORMS**



## **EXAMINATION PROCEDURE**

I BDS Examination: Total: 600 Marks

- 1. General Anatomy including embryology and Histology
- 2. General Human physiology & Biochemistry
- 3. Dental Anatomy, Embryology and Oral Histology

II BDS Examination: Total: 800 Marks

All the corridors and rooms should be sanitized a day before the exam

The examiners and the examinees should be made familiar with the set up through virtual tourand mock exam.

Wash rooms should be sanitized after every use with hypochlorite

Miscellaneous

Hand sanitizers, sanitizer sprays, Hypochlorite sprayer and solution Disposable 100ml water bottles

Tea / refreshments Paper gloves

Paper napkins

Dust bins at each chair and each corner with appropriate waste disposal)

Lunch – packaged in disposable containers, to be eaten with spoon after adequate hand sanitization

(The examiners should be given a choice to get their own food)

## On the day of exam:

Set up

All examiners should be seated in chairs arranged at 3 feet apart side by side. The student should be seated opposite to the examiners at a distance of 6 feet.

One chair for timer person

One or more chairs for helpers as desired by the examinee or examiner

A plastic sheath of 6 feet height was used as a physical barrier in between student and examiners.

The issues of audibility or visibility because of barriers placed, masks or visor if present should be checked and addressed

The examiners should be escorted to park their vehicles in the designated parking zone. They should wear a mask, shoe cover and paper gloves at parking and escorted to the venue

The pre-requisites are as follows-

Four set of Chairs and tables with distance of 2m between each set. Each table should have one laptop, sanitizer, dustbin, visors, extra N95 mask, paper gloves, necessary papers and pens.

A chair for helper if requested by examiner or examiner for computer assistance

The examinee should be seated on the opposite side of the examiner at a distance of 3m with a laptop allotted to him/her with the necessary exam folders loaded on to the desktop. Each examinee should be provided with sanitizer, extra N95 mask, gloves, visors, necessary papers and pen.

Every seat should have a dust bin available next to for disposing paper gloves napkins and other waste. Every ibn should have double bag for safe disposal

A barrier (transparent plastic sheet) should be placed between the examiners and the examinees, that should change for each examinee

The hall should be sanitized after each examinee leaves the examination hall with hypochlorite solution and 10 min should be allowed for sanitization.

The resting hall:

## Purpose

For the examiners to rest while the examination hall is being sanitized thoroughly for about 15min.

Examiners can have lunch here

Social distancing, mask etiquette and hand hygiene should be maintained at all times

Student hall:

## Purpose

In this area the examinee in the order to take the practical exam will have made to wait A maximum of three students should be called into the Student hall

- Person going into examination hall
- The person succeeding the candidate
- One extra reserve candidate

Entry into this hall shall be restricted to exam staff only

A mock exam may be conducted online to familiarize the pattern of exam for the examinees

An arrangement should be made for parking and the route to the examination hall with least exposure to patients should be selected

At least one day before the practical exam, the examiners should be informed about the arrangements made and if possible arrange a virtual tour. Five laptops (one reserve) should be available -four for examiners and one for examinee

Preferable to link them together and have single operator

Virtual cases should be prepared on word or PPT for long cases, short cases (at least 25% in excess of what is required). All items for table viva should be made into PPT slides

The necessary data for long cases, short cases and viva sessions should be loaded on to respective laptops of the examiners and examinee.

The soft copies should be sent to the examiner for familiarity and acceptance

If the examiner or the student is not adept with computers a helper should be provided

Confidentiality forms should be signed by all examiners and sent to the dean. Access of these files to the examinees should be prevented and persons responsible would be considered punishable.

#### ARRANGEMENTS IN THE HALL

- Entry to examination hall restricted to examination team only
- A minimum of three rooms arranged
  - **Examination Hall**
  - Student Waiting Hall
  - Resting Hall

Examination hall:

Purpose

The viva examination should be conducted here.

Size(desirable) a single 30\*30 sq.ft room

- (i) For examination of all components of syllabus 80 Marks
- (ii) For (Pedagogy) demonstration of teaching skills 20 Marks



Practical exam viva

The procedure followed during the examination in Covid:

Preparation Before Exam:

All the examiners and examinees attending for the exam along with the examination conduct team should be assesses for clinical symptoms and signs related to COVID.

In the presence of mild symptoms- Can continue in the team with proper IPC precautions

If the symptoms are aerosol generating like cough or if the symptoms are severe they should be exempted from the team.

If the person is an examinee - a provision for online participation can be made

If person is an examiner - a replacement should be sought or a provision for online participation can be made

An online meeting should be arranged among the examiners to discuss and explain the new pattern of conduct of the exam and the necessary precautions to be taken during the exam.

The examinees should also be explained about the ICP taken during the exam and the conduct of the exam on online meeting separately.

1) Part-I University Examination (1 paper of 100marks)

There shall be 10 questions of 10 marks each (100 marks)

- 2) Part-II University Examination (3 papers of 100 marks each = 300 marks)
- (i) Paper-I: 2 long essay questions of 25 marks each and 5 short essays of 10 marks each. (100 marks)
- (ii) Paper-II: 2 long essay questions of 25 marks each and 5 short essays of 10 marks each. (100 marks)
- (iii) Paper-III: any 2 out of 3 essay questions to be answered (2 X 50 marks = 100 marks)

All the papers of both Part-I and Part-II University examinations are of three-hour duration.

Distribution of topics in each paper is shown in Section III along with course description of the concerned specialty, and as clause 14 in this section. Topics assigned to different papers are generally evaluated under those sections. However, a strict division of the subject may not be possible and some overlapping of topics is inevitable. Students should be prepared to answer overlapping topics. Questions on recent advances may be asked in any or all the papers.

(c) Practical / Clinical Examination: 200 marks

In case of practical examination, it should be aimed at assessing competence and skills of techniques and procedures. It should also aim at testing student's ability to make relevant and valid observations, interpretation and inference of laboratory or experimental or clinical work relating to his/her subject for undertaking independent work as a specialist. The duration of Clinical and Viva-Voce examination will be 2 days for a batch of six students. If the number of candidates exceeds 6, the programme can be extended to 3rd day.

The actual format of clinical examination in various specialties are given in Section III. The total marks for practical / clinical examination shall be 200.

(d) Viva Voce: 100 marks

Viva-Voce examination shall aim at assessing depth of knowledge, logical reasoning, confidence and oral communication skills. The total marks shall be 100 and the distribution of marks shall be as under:

- i) Attendance: Every candidate shall have fulfilled the attendance prescribed by the University during each academic year of the postgraduate course.
- ii) Progress and conduct: Every candidate shall have participated in seminars, review meetings, symposia, conferences, case presentations, clinics and didactic during each year as designed by the concerned department
- iii) Work diary and Logbook: Every candidate shall maintain a work diary and logbook for recording his/her participation in the training programmes conducted by the department. The work diary and logbook shall be verified and certified by the Head of the Department and Head of the institution. (Please see Section IV for Model Checklist and Logbook)

The certification of satisfactory progress by the head of the department and head of the institution shall be based on (i), (ii) and (iii) mentioned above. Schedule of Examination: The examination for M.D.S. courses shall be held at the end of three academic years (six academic terms). The university shall conduct two examinations in a year at an interval of four to six months between the two examinations. Not more than two examinations shall be conducted in an academic year.

University Examination

M.D.S. Degree examinations in any branch of study shall consist of dissertation, written paper (Theory), Practical/Clinical and Viva voce.

(a) Dissertation:

Acceptance of dissertation shall be a precondition for the candidate to appear for the final examination.

(b) Written Examination (Theory) (Total 400 marks)

Part-I: Shall consist of one paper

There shall be a theory examination in Basic Sciences at the end of first year of course. The question paper shall be set and evaluated by the concerned Department/Specialty. The candidate shall have to secure a minimum of 50% in Basic Sciences and shall have to pass the Part-I examination at least six months prior to the final (Part-II) examination.

Part-II: Shall consist of three theory papers at the end of third year

Distribution of marks:

Viva-Voce	20
Internal assessment	10
Total	100

# Practicals / Clinicals - 100

University Exam	90
Internal Assessment	10
Total	100

Each question paper shall be of 3 hours' duration, carrying maximum marks of 70. There shall be three types of questions with distribution of marks as follows:

Type of Questions	No. of Questions	Marks per question	Total marks
Long Essay Type	2	9	18
Short Essay Type	8	4	32
Short Answer Type	10	2	20
		total	70

#### Scheme of Examination:

The scheme of examination for B.D.S Course shall be divided into 1st B.D.S. examination at the end of the first academic year, 2nd B.D.S examination at the end of the second year, 3rd B.D.S examination at the end of third, 4th B.D.S at the end of the 4th year. The examination shall be open to a candidate who satisfies the requirements of attendance progress and other rules lay down by the university.

#### SCHEME OF EXAMINATION FOR POSTGRADUATE

Eligibility: The following requirements shall be fulfilled by every candidate to be eligible to appear for the final examination.

- 1. General pathology and Microbiology
- 2. General and dental pharmacology and therapeutics
- 3. Dental Materials
- 4. Pre-Clinical Conservative Only Practical and Viva Voce
- 5. Pre-Clinical Prosthodontics Only Practical and Viva Voce

III BDS Examination: Total: 600 Marks

- 1. General Medicine
- 2. General Surgery
- 3. Oral Pathology and Oral Microbiology

IV BDS Examination: Total: 1600 Marks

- 1. Oral Medicine and radiology
- 2. Paediatric & Preventive Dentistry
- 3. Orthodontics & dentofacial orthopedics
- 4. Periodontology
- 5. Prosthodontics and Crown & Bridge
- 6. Conservative Dentistry and Endodontics
- 7. Oral and Maxillofacial Surgery
- 8. Public Health Dentistry

Marks Distribution in Each Subject:

Each subject shall have a maximum of 200 marks:

Theory - 100

Practical / Clinical - 100

Theory - 100

University written exam

70

# PROCESSES INTEGRATING IT

Processes integrating IT in our college are software related to examinations for downloading hall tickets, question papers through university website. Conduct exam software where students can assess themselves by attending MCQ's exam online.



Examination hall under CC camera surveillance

The examiner is accompanied to parking. They should remove the shoe cover, gloves, hand sanitize, wear fresh pair of gloves and remove the N95 mask and discard with proper precaution.

PRINCIPAL

The examiners enter the hall and take their seats.

The issues of audibility or visibility because of barriers placed, masks or visor if present should be addressed

The pattern of examination Virtual examination

No real patients should be brought to the examination hall.

5 laptops were arranged out if which 4 were for the examiners and 1 for the student. one reserve desirable)

Each student has to finish a long case, a short case and viva at one stretch over a period of 1 hour\*.

Viva voce for instruments and spotters prepared in the pattern suggested by the MCI andPowerPoint files prepared with slides numbered

The student should be asked to open the desired PPT file and slide number

Using laptops, the images of the instruments, drugs, ABG, ECG, X-RAY and other spotters for tableviva like drugs, equipment should be displayed for the students and questions based onthese should be asked.

Timing should be maintained by an independent person Helpers provided for operation of laptops if required

At the conclusion of viva for each student

The student should leave the venue after the examination

The chairs laptops, tables, files and all the equipment used should be sanitized with sodiumhypochlorite solution/chloride based solution

The examination room should be sprayed with hypo chlorite solution and closed for 15 minutes after every student

During this time the examiners may asked to wait in the waiting room. Tea and refreshments may be provided but social distance, mask etiquette should be followed at all times.

The same process was repeated after every student. At the conclusion of viva for the day.

The tabulation of marks and results as per norms should be confidentially and with distancing, masks, and paper gloves.

MNR Dental College & Hospital MNR Nagar, Narsapur Road,

SANGAREDUY DISL-302 254 (1.5.



Disinfection of examination hall prior to exam

#### Pattern of examination:

Two students should be called to the examination center at a time while the other students

should be asked to be available when called for.

Third student was called for once the 1st student came out of the examination hall and the 2nd student went inside the hall.

The examiners as well as students should be asked to use n95 mask, head cap, head gear and shoe cover during the examination.

An independent timer person should be seated in a corner and should also wear n95 mask, head cap, head gear and shoe cover

Maintenance of quality and confidentiality The student enters the examination hall first

The examiner picks the long case and short cases provided in the folders of the computers and give the file numbers to the registrar of examination.

The print outs of these files will be placed in a plastic file and given to the examinee. The examinee should be given time to read and assimilate (20min). If the student needs additional time another 10 min may be provided.

MNR Dental College & Hospaul MNR Nagar, Narsapur Road,



Temperature screening



Maintaining distance between each students



Screening students during COVID following WHO guidelines

## Continuous Internal Assessment of Examination

The internal assessment examinations may be held frequently at least 3 times in a given academic year and the average marks of these examinations to be considered. Ten percent of the total marks in each subject separately for theory and practical / clinical examination separately should be set aside for the internal assessment examinations.

Theory Examination:

- I. The written examination in each subject shall consist of one paper of three hours' duration and shall have maximum of 70 marks.
- II. In the subjects of Physiology & Biochemistry and Pathology & Microbiology each paper will be divided into two parts, A and B of equal marks
- III. The question paper should contain different types of questions such as essay, short answer and very short answer type.
- IV. The nature of questions set, should be aimed to evaluate students of different standards ranging from average to excellent.
- V. The questions should cover as broad an area of the content of the course. The essay question should be properly structured and marks specifically allotted.

Practical & Clinical Examination:

(a). Records / Log Books:


The candidate should be given credit for his records based on the work done.

(b). Scheme of clinical and practical examinations:

The specific scheme of clinical and practical examinations, the type of clinical procedures/ experiments to be performed and marks allotted for each are to be discussed and finalized by the Chairman and other examiners and it is to be published prior to the conduct of the examinations along with the publication of the time table for the practical examinations. This scheme should be brought to the notice of the external examiner as and when the examiner reports. The practical and clinical examinations should be evaluated by two examiners of which one shall be an external examiner appointed from other universities

> PRINCIPAL MNR Dental College & Hospital


WINK Wagar, Warsapur Road, SANGAREDDY Dist.-502 294 (T.S.)



Downloading question papers



Jammers to block the cellular signals



Downloading the examination question papers

PRENCIPAL

# COMPETENCY BASED ASSESSMENT

Performance of the students in Internal Assessment is used for Faculties to identify slow and advanced learners in their respective subjects. Slow Learners are encouraged to improve their performance in future by counselling. The institute also conducts weekly tests and performance based improvement test. It also promotes the advanced learners to participate in mini projects, model exhibition, technical paper presentation, workshop, and seminar. CIE Components also includes MCQs, Quiz competition, home assignments, Lab Exercises. The College encourages students to participate in national level competitions organized by other Colleges and Universities.



QUIZ COMPETITION

preferably outside the state. Each candidate should be evaluated by each examiner independently and marks computed at the end of the examination

#### (c) Viva-Voce:

Viva-Voce is an excellent mode of assessment because it permits a fairly broad coverage and it can assess the problem solving capacity of the student. An assessment related to the affective domain is also possible through viva-voce. It is desirable to conduct the viva-voce independently by each examiner. In order to avoid vagueness and to maintain uniformity of standard and coverage, questions can be pre-formulated before administering them to each student. Twenty marks are exclusively allotted for viva-voce and that can be dived equally amongst the examiners, i.e., 10 marks per examiner.

In the exam hall students are supervised by four or five faculty members and at the same time they are also monitored by the exam superintendent through CCTV (closed circuit cameras) and mobile jammers are installed to prevent malpractice through electronic devices. After internal assessments board meeting as well as parent teacher meetings are held to evaluate the performance and progress of each student.

PRINCIPAL

MNR Dental College & Hospital

MNR Nagar, Narsapur Road,

MNR Nagar, Narsapur Road,

SANGAREDDY Dist.-502 294 (T.S.)

# WORKPLACE-BASED ASSESSMENT


# DEPARTMENT OF PERIODONTICS AND ORAL IMPLANTOLOGY





# DEPARTMENT OF ORAL PATHOLOGY







## DEPARTMENT OF PEDODONTICS AND PREVENTIVE DENTISTRY



# DEPARTMENT OF ORAL AND MAXILLOFACIAL SURGERY



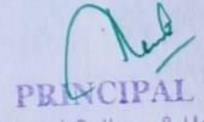


# DEPARTMENT OF PROSTHODONTICS




# DEPARTMENT OF PUBLIC HEALTH DENTISTRY





# DEPARTMENT OF CONSERVATIVE DENTISTRY AND ENDODONTICS





#### DEPARTMENT OF ORTHODONTICS







# DEPARTMENT OF ORAL MEDICINE AND RADIOLOGY



PRINCIPAL MNR Dental College & Hospital MNR Nagar, Narsapur Road, SANGAREDDY Dist-502 294 (T.S.)

Scanned with DKDH Scanner

ADVANCED LEARNERS TRAINING **PROGRAMMES** PPRESENTATIONS QUIZ AND PROJECTS MNR Dental College & Hospital MNR Nagar, Narsapur Road. SANGAREDDY Dist. - 502 294 (T.S.) Cotering to Student Diversity Committee MINR Dental College & Hospital PRINCIPAL MNR Dental College & Hospital

MNR Nagar, Narsapur Road,

SANGAREDDY Dist.-502 294 (I.S.)



SLOW LEARNERS

REMEDIAL CLASSES

GROUP DISCUSSIONS

**RE TESTS** 

**DEMONSTRATIONS** 

**ASSIGNMENTS** 

Cotering to Student Diversity Committee MNR Dental College & Hospital

MNR Dental College & Hospital MNR Nagar Narsapur Road SANGAREDDY DIST 302 294 (TS)

### DEPARTMENT OF PROSTHODONTICS

## FINAL YEAR CLINICAL POSTING SCHEDULE

#### PROSTHODONTICS ASSIGNMENTS:-

- 1. Case History
- 2. Diagnosis and treatment planning
- 3. Objectives, theories and techniques of impression making
- 4. Impression compound
- 5. Space adaptation, Special tray fabrication
- 6. Border moulding and final impression
- 7. Jaw relations
- 8. Articulators
- 9. Teeth selection
- 10. Theories of occlusion
- 11. Denture insertion and patient education

PROFESSOR & HOD
DEPARTMENT OF PROSTHODONTICS
MNR DENTAL COLLEGE & HOSPITAL
SANGAREDDY

**ASSIGNMENTS** 



# MNR DENTAL COLLEGE & HOSPITAL DEPT OF ORAL & MAXILLOFACIAL PATHOLOGY

(Approved by DCI & affiliated to KNR University of Health Sciences)
Post box no:33, MNR Nagar, Narsapur Road, Sangareddy, T.S-502294
Phone 08455-230675; fax (08455)233888, 277688
Email: info@mnrindia.org Website: mnrindia.org

#### BDS I year assignment

#### DH

- 1. Tooth development-physiological and morphological stages.
- 2. Amelogenesis
- 3. Hypocalcified structures of tooth.
- 4. Dentinogenesis and types of dentin
- 5. Pulp-functions, histology and age changes
- 6. Cementum-types
- 7. PDL
- 8. Alveolar bone histology
- Oral mucous membrane- types, histology and difference between keratinized and nonkeratinized mucosa
- 10. Keratinocytes and non-keratinocytes
- 11. Eruption and theories.
- 12. Shedding
- 13. TMJ- histology
- 14. Bone remodelling
- 15. Tissue processing

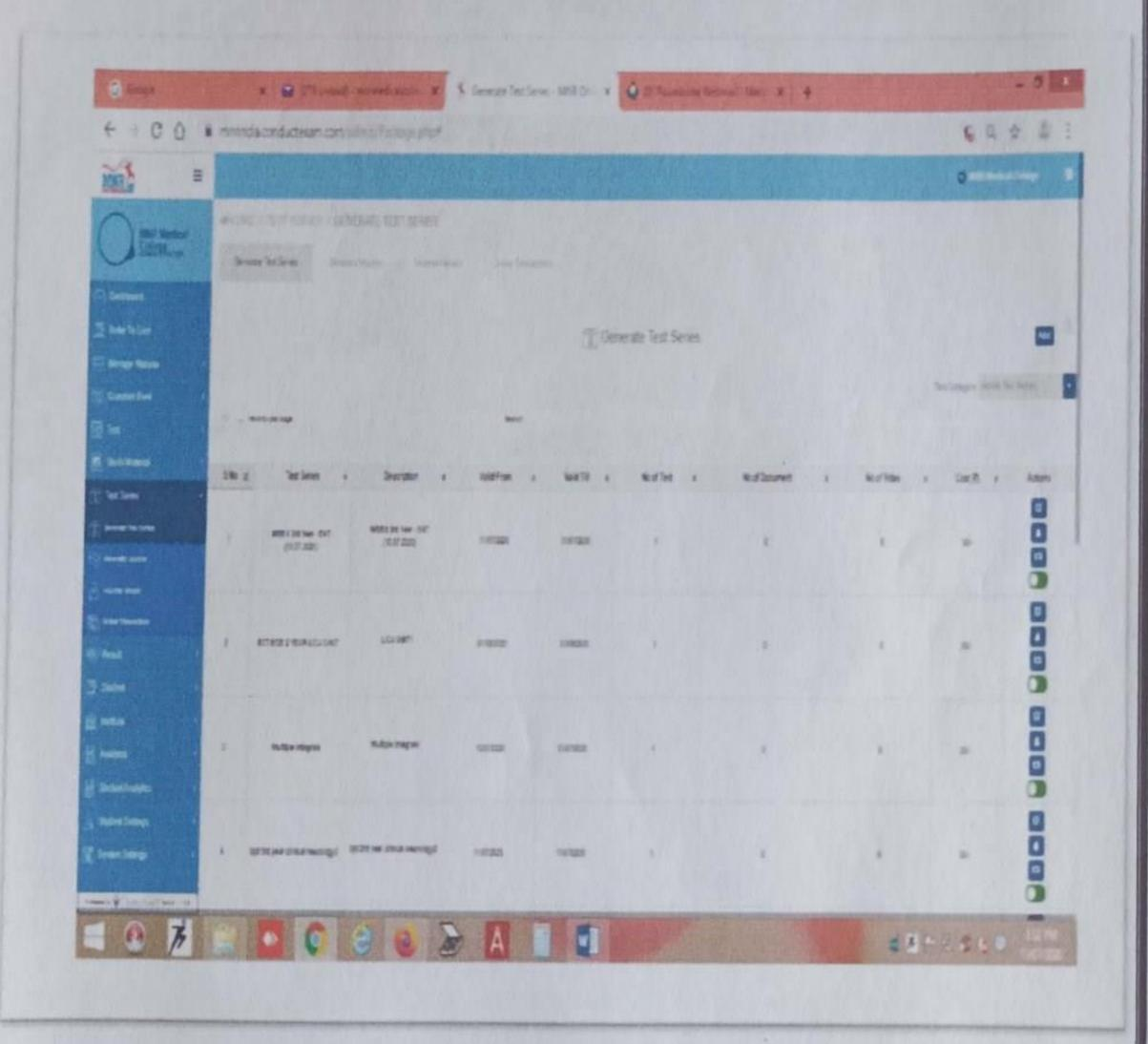
#### DA

- 1. Difference between primary and permanent dentition
- 2 Tooth numbering system
- 3. Anatomic landmarks on tooth
- 4. Occlusion
- 5. Permanent central incisors and difference between maxillary and mandibular incisors
- 6. Difference between permanent central and lateral incisors
- 7. Lingual aspect of permanent maxillary canine
- 8. Difference between maxillary and mandibular canine
- 9. Permanent maxillary premolar
- 10. Difference between maxillary first and second premolars.
- 11. Permanent mandibular premolar, 1st and 2nd difference.
- 12. Permanent maxillary 1st molar.
- 13. Difference between maxillary first and second molars.
- 14. Permanent mandibular 1st molar.

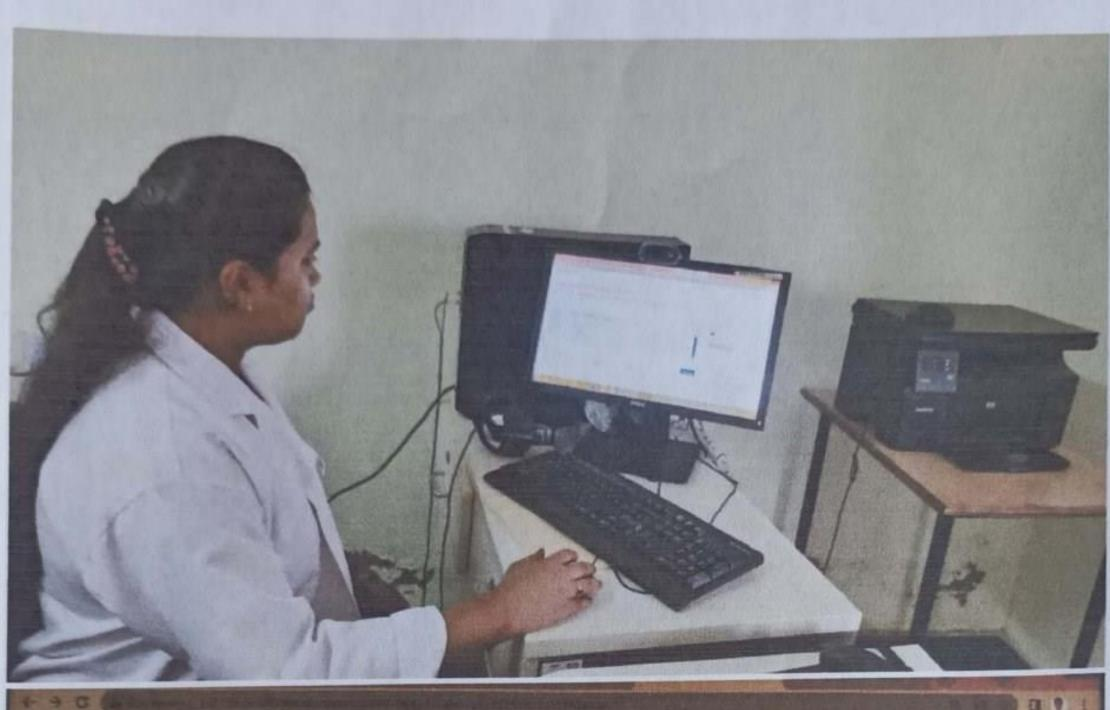
**ASSIGNMENTS** 

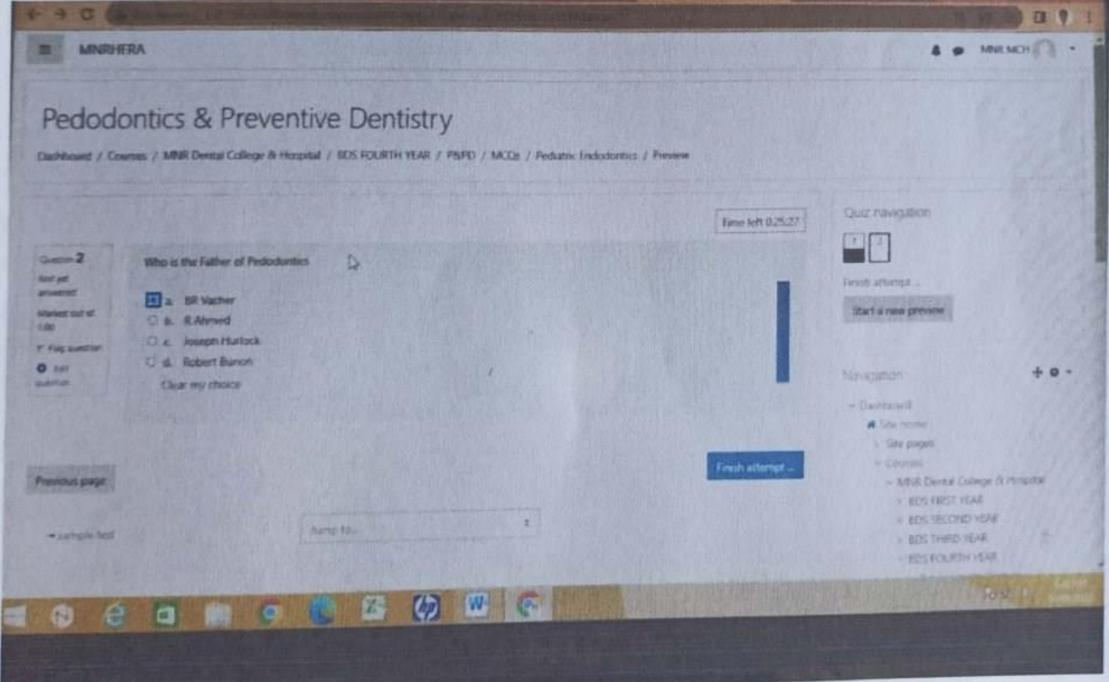
### SELF ASSESSMENT

Students can assess themselves by attending MCQ's exam online through LMS and Conduct exam software



Conduct exam software





Students answering MCQ's using LMS-Learning Management Systems

MNR Dental College & Hospital MNR Nager, Narsapur Road,

SANGAREDDY Dist.-502 294 (T.S.)





# MNR DENTAL COLLEGE AND HOSPITAL

"NAAC ACCREDITED"

(Recognized by MH&FW, Govt. of India & Affiliated to KNR University of Health Sciences)

MNR Nagar, Narsapur Road, Fasalwadi, Sangareddy 502294

# OSPE & OSCE

PRINCIPAL

PONTAL College & Hospital

Road,

Narsan Road,

MMR Nagar, Narson Road,
SANGAREDDY Dist.-502 294 (1.5.)

#### CASE FILE FOR UNDER GRADUATES



# MNR DENTAL COLLEGE & HOSPITAL

SANGAREDDY, TELANGANA - 502294

# DEPARTMENT OF PEDODONTICS & PREVENTIVE DENTISTRY



CASE SHEET FOR SPECIAL CASE

CASE No.





PRINCIPAL MNR Dental College & Hospital MNR Nagar, Narsapur Road, SANGAREDDY Dist.-502 294 (T.S.)

#### **SPOTTERS**



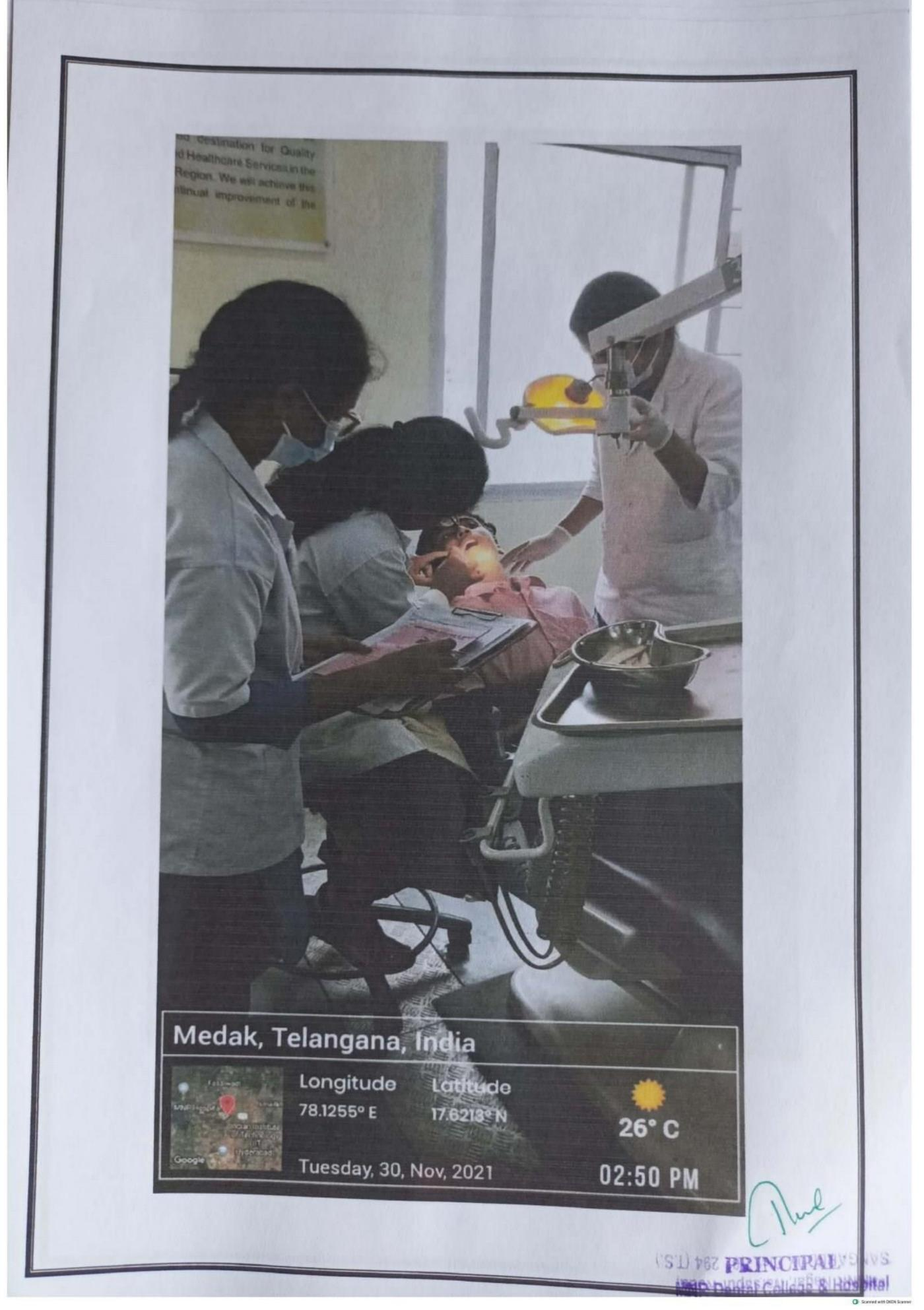
PRINCIPAL

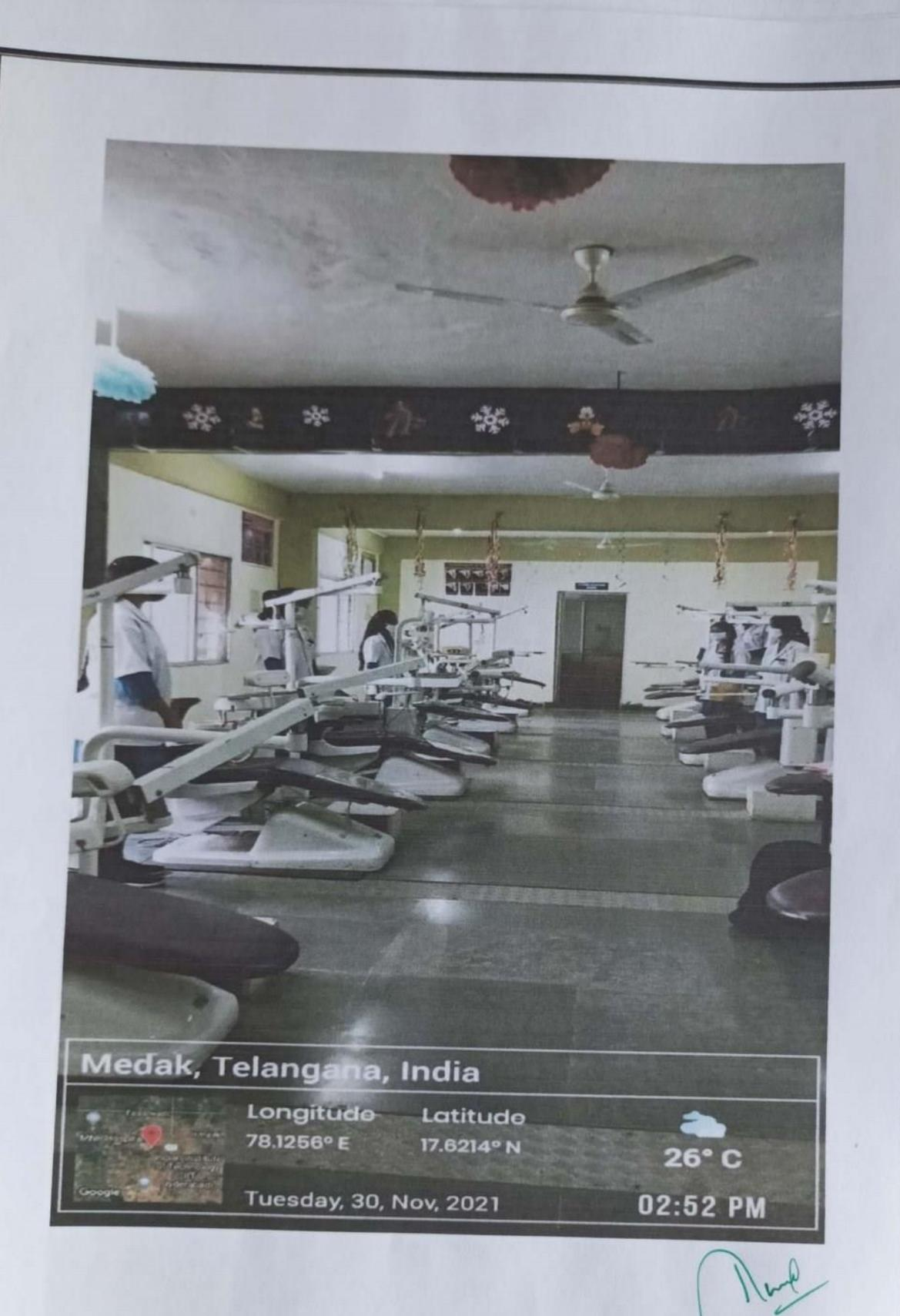
MNR Dental College & Hospital

MNR Nagar, Narsapur Road,

MNR Nagar, Narsapur Road,

SANGAREDDY Dist.-502 294 (T.S.)





PRINCIPAL

MNR Dental College & Hospital

MNR Nagar, Narsapur Road,

3ANGAREDDY Dist.-502 284 (T.S.)

### PICTURE BASED QUIZ





PRINCIPAL MNR Dental College & Hospital

MNR Nagar, Narsapur Road SANGAREDDY Dist.-502 294 (T.S.)

#### SURGICAL EXCISION OF MUCOCELE



MUCOCELE ON LOWER LIP



PLACING AN INCISION



EXCISED TISSUE



POST OPERATIVE VIEW

MNR Dental College & Hospital MNR Nagar, Narsapur Road, SANGAREDDY Dist.-502 294 (T.S.)

#### TREATMENT RECORD

DATE	TREATMENT DONE	NEXT APPOINTMENT	SIGNATURE
23/6/16	- suegical excusion of mucocele done under LA	25/6/16	Large.
25/6/16	- Recall check up		Kanger
			1

SIGNAPURE OF STAFF

PRINCIPAL

MNR Dental College & Hospital

MNR Nagar, Narsapur Road,

SANGAREDDY Dist.-502 294 (T.S.)

CASE HISTORY

Name: Gayati Behra Nick name: Choli

Date: 23 6 16 O.P.A.P No: Lo 19 031

Age: 6

Date of birth: D D M M Y Y

Oxirsa Birth place:

08042009

Sex:

MF

Occupation:

Student

Name of the school:

ZPHS, Sangaleddy

Name of the Parent/Guardian: Gangu Naik

Occupation of Parent/Guardian:

Burineu

Address:

Old Bus stand, sangaeiddy

Tel No: 9014960485

Mother tongue: Hendi

CHIEF COMPLAINT:

Patient complainte of recurrent swelling in lower lip on right side Since 2 years.

MINR Dental College & Hospita MNR Nagar, Narsapur Road, SANGAREDDY Dist-502 284 (T.S.)

# DEPARTMENT OF PEDIATRIC AND PREVENTIVE DENTISTRY

### VIRTUAL CASE SIMULATIONS

CASE 1

13 yrs old Male patient c/o difficulty in Speech













CASE 2

4 ½ yrs old male patient C/O pain in upper front tooth region since 5 days
















PRINCIPAL MNR Dental College & Hospital MNR Nagar, Narsapur Road, - AREDOV DIST 502 704 (T.S.)

Scanned with DKEN Scanner

### CASE 3

9 yrs old male patient C/O pain in lower left back tooth region since 4 days













### CASE 4

9 yrs old male patient C/O pain in lower right back tooth region since 3 days















PRINCIPAL

MNR Dental College & Hospital

MNR Nagar, Narsapur Road,

MNR Nagar, Narsapur Road,

3ANGAREDDY Dist.-502 294 (T.S.)

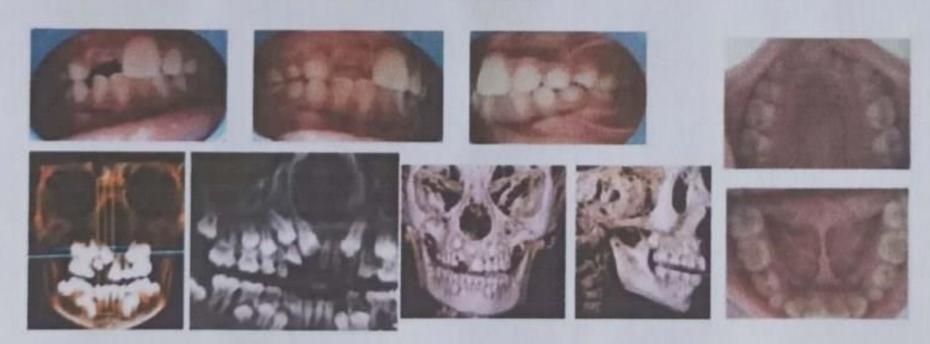
### CASE 5

9 1/2 yrs old male patient C/O forwardly placed upper front teeth since childhood



### CASE 6


11 yrs old female patient C/O missing upper front teeth




PRINCIPAL
MNR Dental College & H

MNR Dental College & Hospital
MNR Nagar, Narsapur Road,
SANGAREDDY Dist.-502 294 (T.S.)



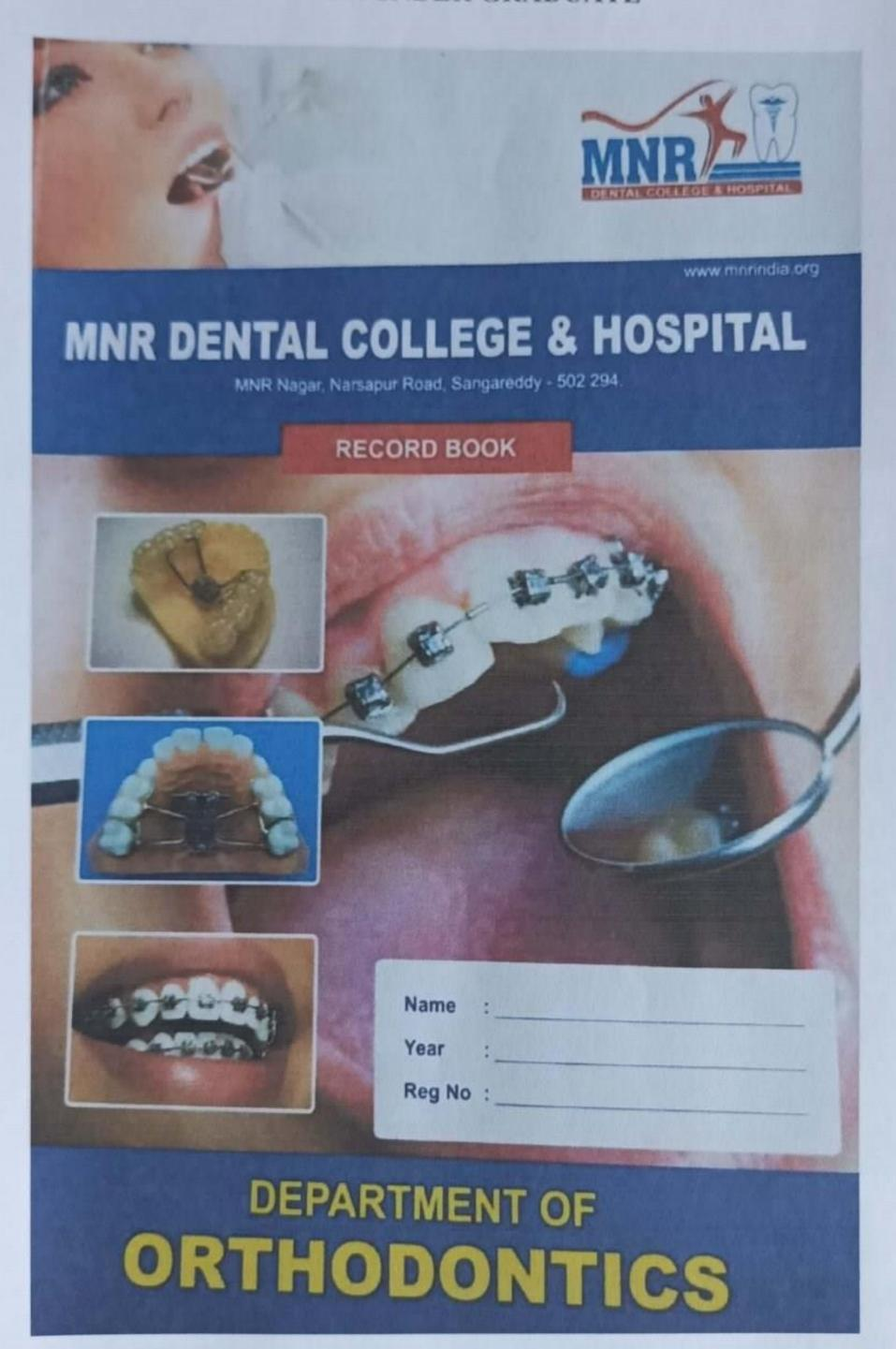


MNR Dental College & Hospital
MNR Nagar, Narsapur Road
SANGAREDDY Dist.-502 294 (T.S.)






### CASE FILE FOR UNDER GRADUATE



### UG CLINIC







CASE RECORD 4

Papent's Name: MRC Spandana

pass of Birth: 6/10/1996

Ortho No:

postal Address: M. Not 3 , Rudampur,

O.P. No:

Father Guardian's Name: L. Rabyraso

Ethnic Origin: #1199

Religion:

Hindu-

Occupation: Student

Diet MI ned

HISTORY

1. CHIEF COMPLAINT patient complains of irregular teeth in lower jow.

2. PRE-NATAL HISTORY

Informer

: patout

Condition of Mother During Pregnancy : Normal

Delivery

: Full fem

Type

: Normal.

3. POST-NATAL HISTORY

Feeding

: Breast feeding for 6 months.

Duration and Frequency of Bottle Feeding: No retevant history

Milestones of Development


: Normal

4. CHILDHOOD DISEASES Kto relovant history

5. HABITS No relevant history.
6. INJURIES NO YELWAN Listory.

PRINCIPAL

MNR Dental College & Hospital MNR Nagar, Narsapur Road, SANGAREDDY Dist.-502 294 (T.S.)





PRINCIPAL

MNR Dental College & Hospital

MNR Nagar, Narsapur Road,

SANGAREDDY Dist. 502 294 (T.S.)

### DEPARTMENT OF ORTHODONTICS VIRTUAL CASE SIMULATIONS

CASES

### ANTERIOR SEGMENTAL CROSS BITE PRE TREATMENT POST TREATMENT



DEPARTMENT OF ORTHDONTICS MNR DENTAL COLLEGE & HOSPITAL

## CROWDING

PRE TREATMENT



POST TREATMENT



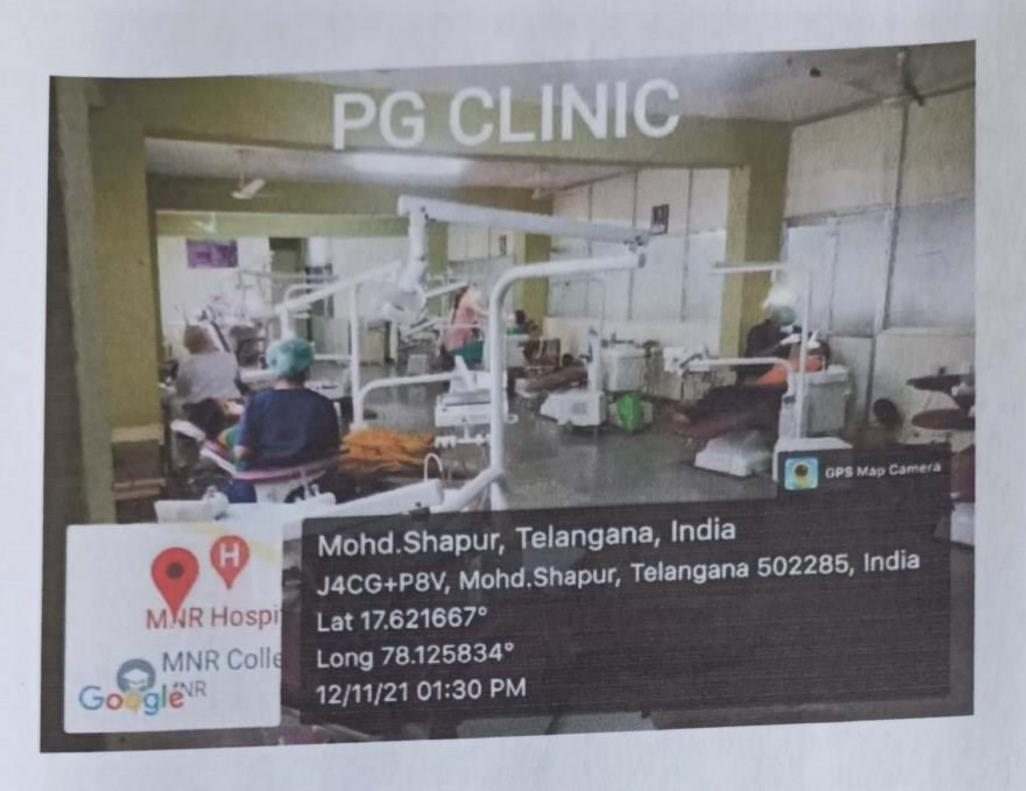
DEPARTMENT OF ORTHODONTICS MNR DENTAL COLLEGE & HOSPITAL

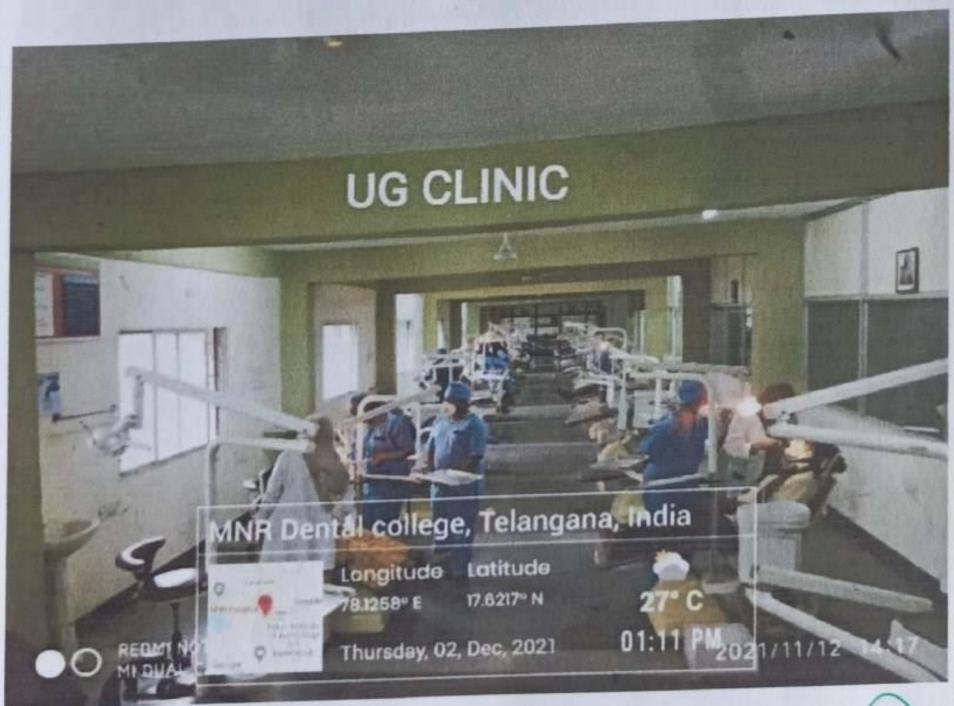
PRINCIPAL

VINR Dental College & Hospital

MNR Nagar, Narsanur Road

JANGAREDDY Dist.-502 294 (T.S.)





PRINCIPAL MNR Dental College & Hospital MNR Nagar, Narsapur Road SANGAREDDY Dist.-502 294 T.S.)







PRINCIPAL

MNR Dental Gollege & Hospital

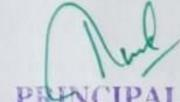
MNR Nagar, Narsapur Road

SANGAREDDY Dist-502 284 (\*\*)

SANGAREDDY Dist-502 284 (\*\*)







PAHNCIPAL

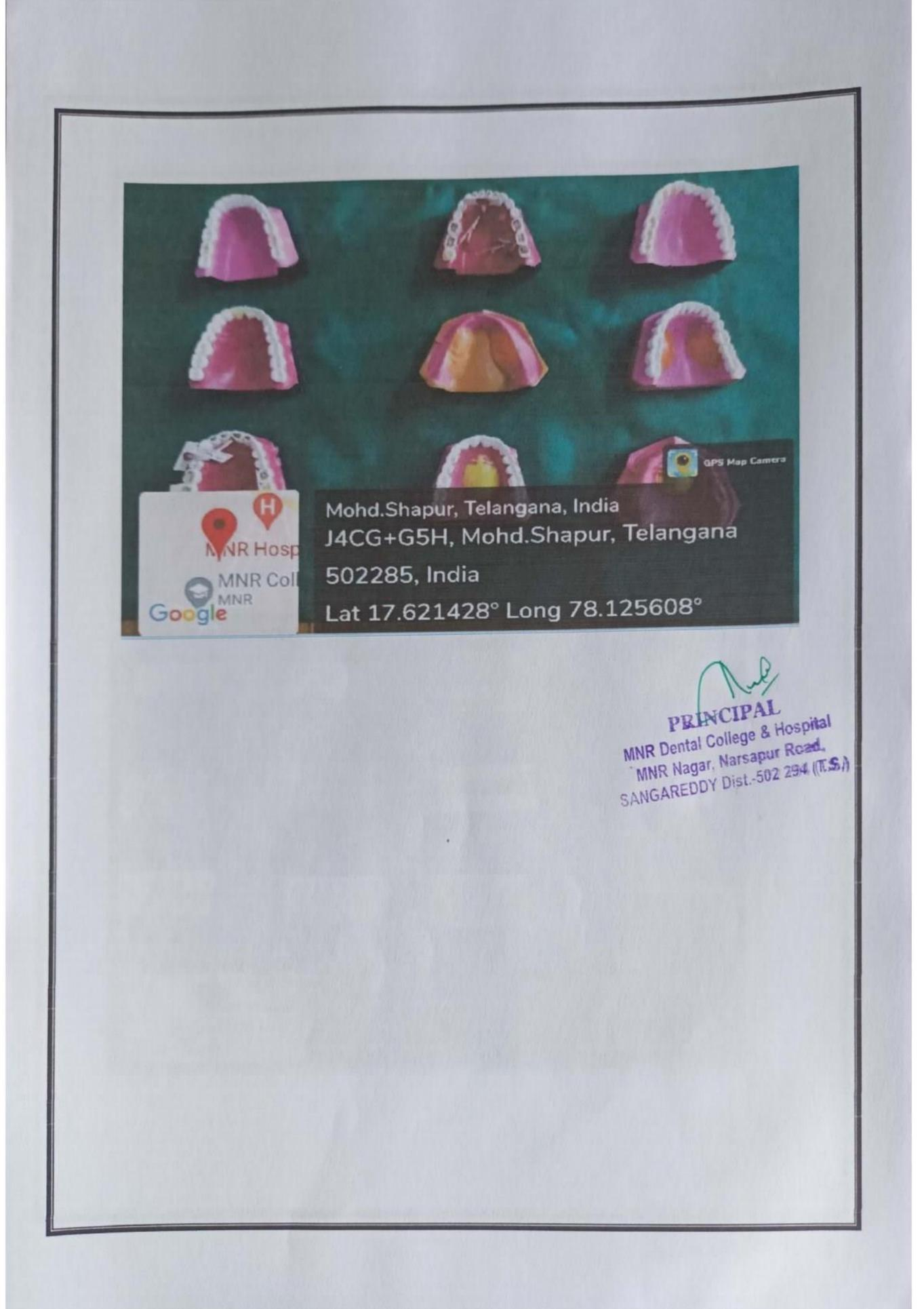
MNR Dental College & Hospital MNR Nagar, Narsapur Road, SANGAREDDY Dist.-502 294 (T.S.

#### DEPARTMENT OF ORAL AND MAXILLOFACIAL SURGERY





MNR Dental College & Hospital MNR Nagar, Narsapur Road, SANGAREDDY Dist.-502 284 (T.S.)






PRINCIPAL
MNR Dental College & Hospik

MNR Nagar, Narsoper Food SANGAREDDY Dist-502 294 (T.S.)







MNR Dental College & Flospital

SANGAREDDY Dist.-502 294 (T.S.)

Scanned with DKIDI Scanner

### DEPARTMENT OF ORAL PATHOLOGY





MNR Dental College & Hospital MNR Nagar, Narsapur Re

SANGAREDDY Dist-502 284 (T.S.)

### AGE ESTIMATION

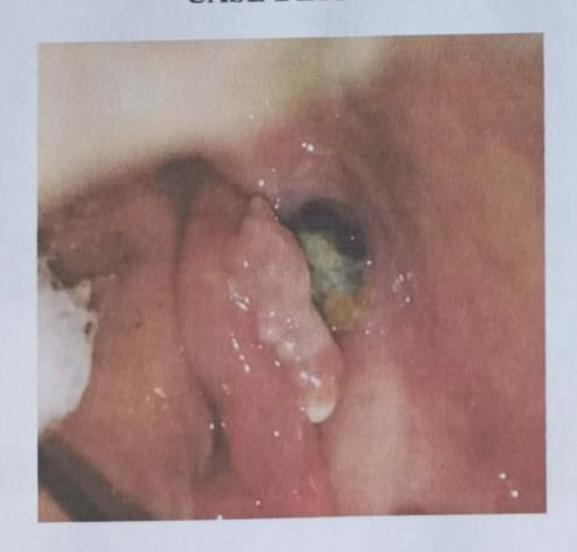


MNR Dental College & Hospital
MNR Nagar, Narsapur Road,
SANGAREDDY Dist-502, 284 (E.S.)

### IDENTIFICATION OF PARTS OF EXTRA ORAL X RAY MACHINE



### CASE DIAGNOSIS



PRINCIPAL

MNR Dental College & Hospital


MNR Nagar, Naysapur Road,


MNR Nagar, Naysapur Road,

SANGAREDDY Dist.-502 294 (T.S.)

### QUIZ COMPETITION








MNR Nagar, Narsapur Road, SANGAREDDY Dist.-502 294 (T.S.)

#### INTERPRETATION OF RADIOGRAPH





Mohd.Shapur, Telangana, India J4CG+G5H, Mohd.Shapur, Telangana 502285, India Lat 17.621118° Long 78.125804° 24/11/21 12:41 PM

MNR Dental College & Hospital MNR Nagar, Narsapur Road, SANGAREDDY Dist.-502 294 (T.S.)

# DEPARTMENT OF ORAL MEDICINE AND RADIOLOGY CASE HISTORY TAKING



MNR Dental College & Hospital MNR Nagar, Narsapur Road. RANGAREDBY Dist -582 294 (T.S.)



### DEPARTMENT OF PERIODONTICS

### VIRTUAL CASE STIMULATORS

CASE- 1

45 year old female patient C/o bleeding gums and mobile lower front tooth since 3 months.

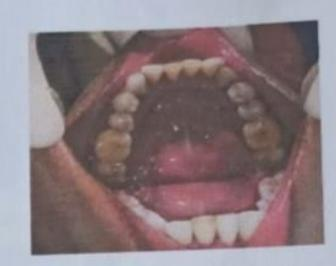












CASE-2

45 year old female patient c/o bleeding gums since 6 months and pus discharge in upper right front teeth since a month.














MNR Dental College & Hospital

MNR Dental College & Hospital

Nama Magar, Narsapur Road,

SANGAREDDY DIST.-502 294 (1.5.)



PRINCIPAL

MNR Dental College & Hospital

MNR Nagar, Warsander Road.

SANGAREDDY/Disat-502-254 (1.5.)



PRINCIPAL MNR Dental College & Hospital MNR Nagar, Narsapur Road. SANGAREDDY Dist.-502 294 (T.S.)



MNR Dental College & Hospital
MNR Nagar, Narsapur Road,

SANGAREDDY Dist.-502 294 (T.S.)





WINK Dental College & Hospital MNR Nagar, Narsapur Road,

Scanned with OKEN Scanner



CGG



PERIODONTAL ABCESS



HIGH FRENAL **ATTACHMENT** 



**GINGIVAL ENLARGEMENT** 



**CGP** 



DEPIGMENTATION Nagar, Narsapur Road,
SANGARE DDY Dist -502 94 (T.S.)

PRINCIPAL

## CASE ANALYSIS CHART NO.

OP. No.: 2103150026

Discussed with: Its Deepika

Name: B. Madhee

Aposon 33/Male

Occupation Worker

Address: Sangareddy

Done: 17/7/2016 Signoire Def

Phone No. 7666321902

HISTORY

CHIEF COMPLAINTS position Complains of Blieding gums + Bad breath since to days.

HISTORY OF PRESENT ILLNESS:

Onset patient was apparently asymptomatic to days back of then he noticed bleeding which was greatual in oract.

Duration:

Bluding in Bhowed since so days. Aggravating/Relieving Factors: Bluding in aggravated on lating of Brushing of it sulteres by itself-

PAST DENTAL HISTORY:

This is patiend Hint Devital Wisit

MEDICAL HISTORY:

No Relevant Medical - History.

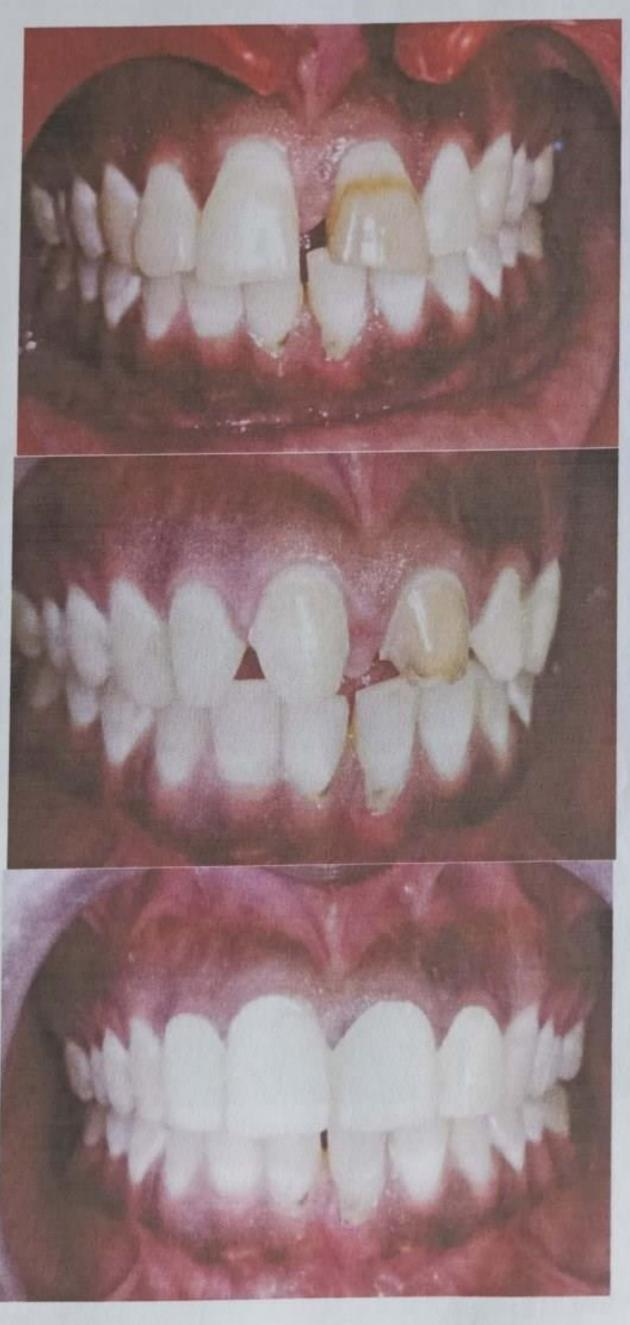
PRINCIPAL MNR Dental College & Hospital MNR Nagar, Narsapur Road,

SANGAREDDY Dist.-502 294 (T.S.

### DEPARTMENT OF PROSTHODONTICS

VIRTUAL CASE SIMULATIONS

PATIENT NAME: SWAPNA AGE: 38



PRINCIPAL

MNR Dental College & Hospital

MNR Nagar, Narsapur Road,

SANGAREDDY Dist.-592 294 (T.S.

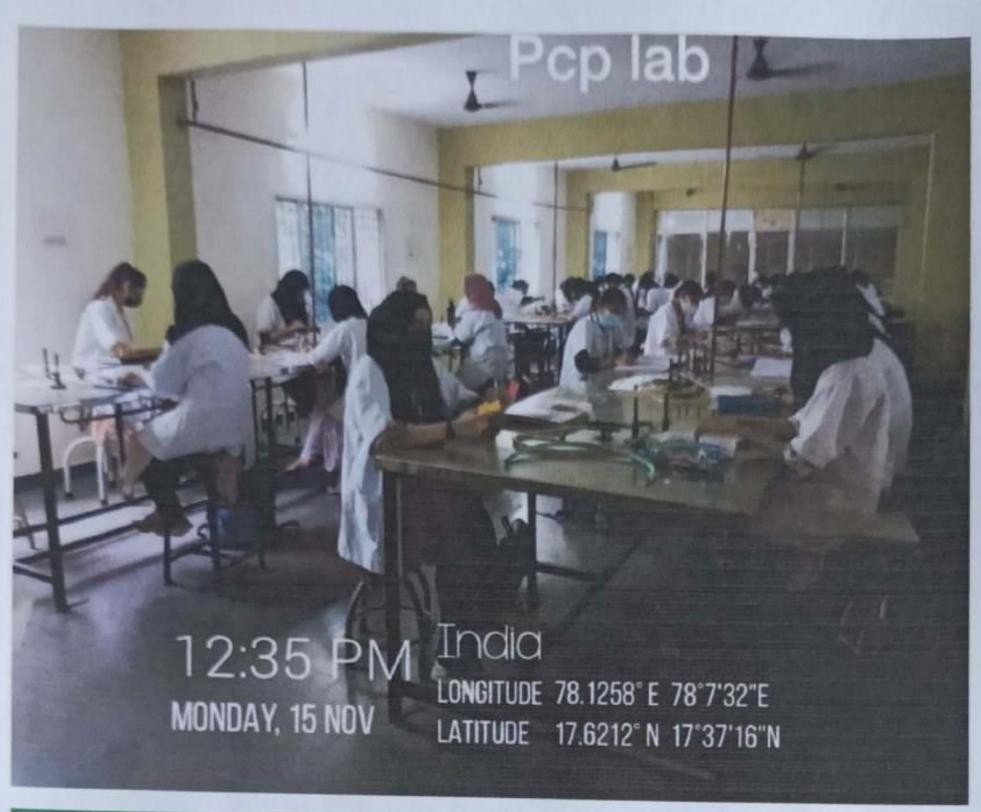



PRINCIPAL

MNR Dental College & Hospital

MNR Nagar, Narsapur Road,

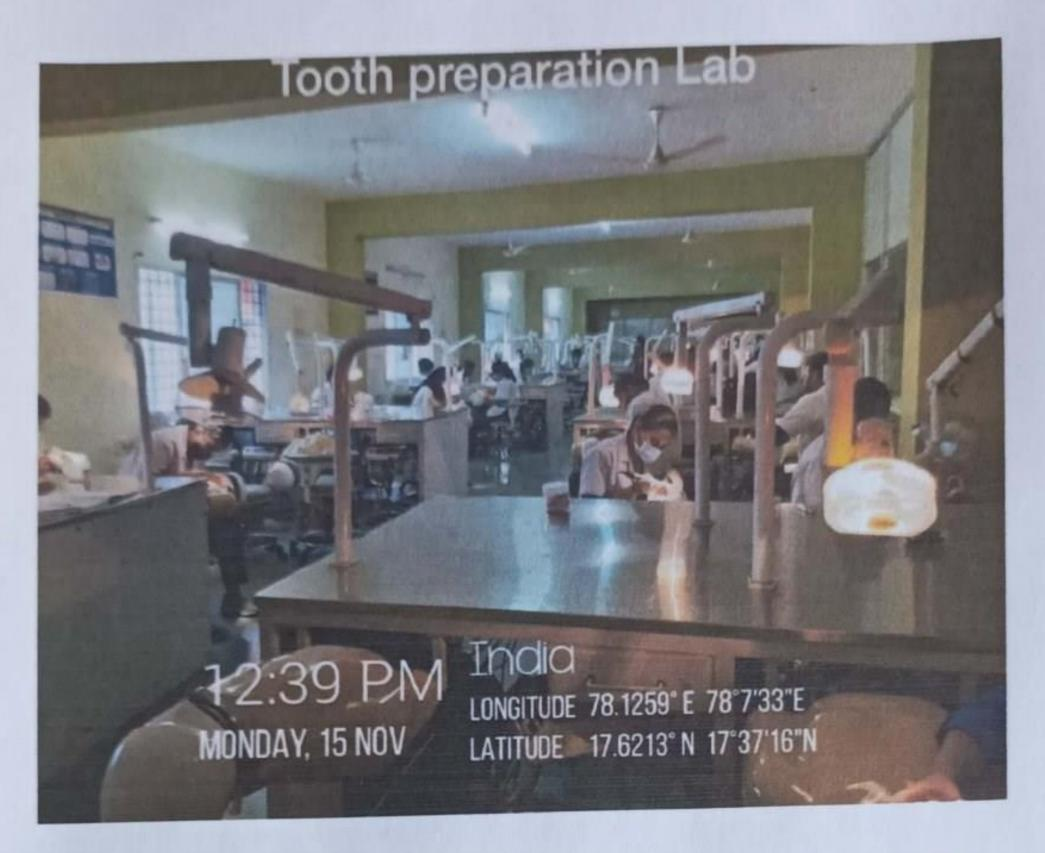
3ANGAREDDY Dist.-502 294 (T.S.)





PRINCIPAL

Dental College & Hospi





MNR Dental College & Hospital

MNR Nagar Narsapur Road

MNR Nagar Narsapur Road

SANGAREDDY Dist.-562 294 (T.S.)

# DEPARTMENT OF CONSERVATIVE DENTISTRY AND ENDODONTICS






MNR Dental College & Hospital
MNR Nagar, Narsapur Road,
SANGAREDDY Dist-502 294 (F.S.)



MNR Dental College & Hospital
MNR Nagar, Narsapur Road,
MNR Nagar, Narsapur Road,
SANGAREDDY Dist.-502 294 (T.S.)

### **SPOTTERS**





MNR Nagar, Narsapur Road, SANGAREDDY Dist.-502 294 (T.S.)

### DEPARTMENT OF PUBLIC HEALTH DENTISTRY CASE FILE FOR UNDER GRADUATES

OP.NO: 2112140001

Patient's Name: M. Tirurnal Reddy

Date and Place of Birth: 05 -06-1972, Hyderalad

Date: 14-12-2021

Age: 4944 Sex: male

Religion: Hindu

Education: 5th Standard

Occupation: Duiver

Total Income of Family: 20,000x12 = 2,40,000 Amen Percapita Income: 2,40,000 = 60,000

Address: H.no: 3-21/A, prashanth nagar colony Contact No. 9670248723
Filmnagar, Hydrastad

1. Chief Complaint: Patient came for general check-up

II. History of Present Illness:

III. Past History:

Medical History: Diabeter 1 34 on medication since a month

Dental History: 1st will

IV. Family History:


No vielewant history

- · Marital Status: Manued
- · Pregnancy:
- · Number of Children:

Page no: 01

PRINCIPAL

MNR Dental College & Hospital MNR Nagar, Narsapur Road, SANGAREDDY Dist.-502 294 (T.S.)





PRINCIPAL

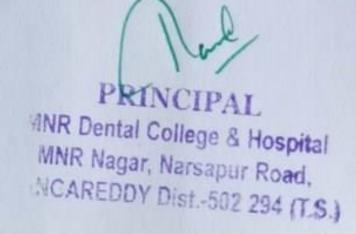
MNR Dental College & Hospital

MNR Nagar, Narsapur Road,

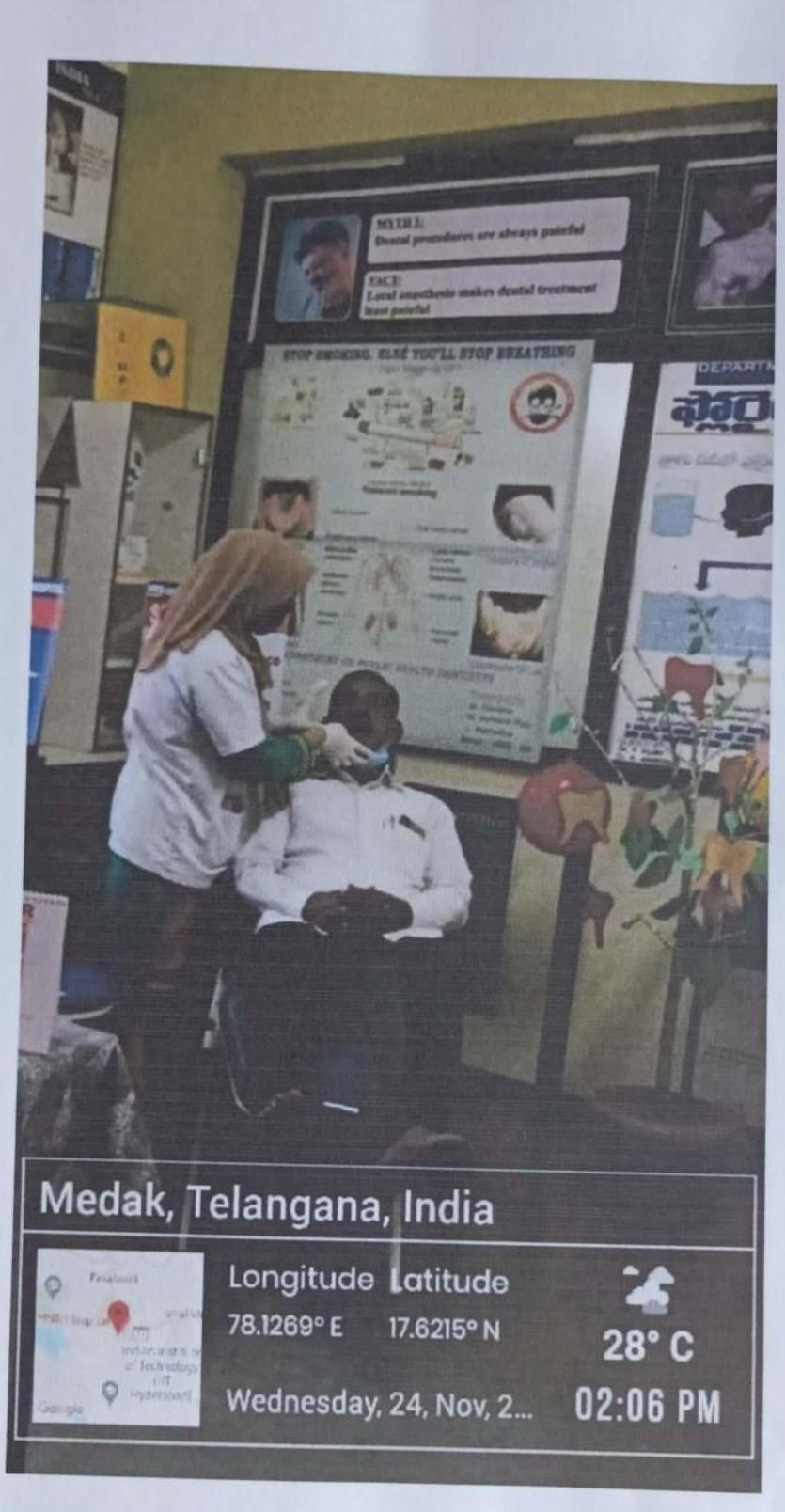
SANGAREDDY Dist.-502 294 (T.S.)




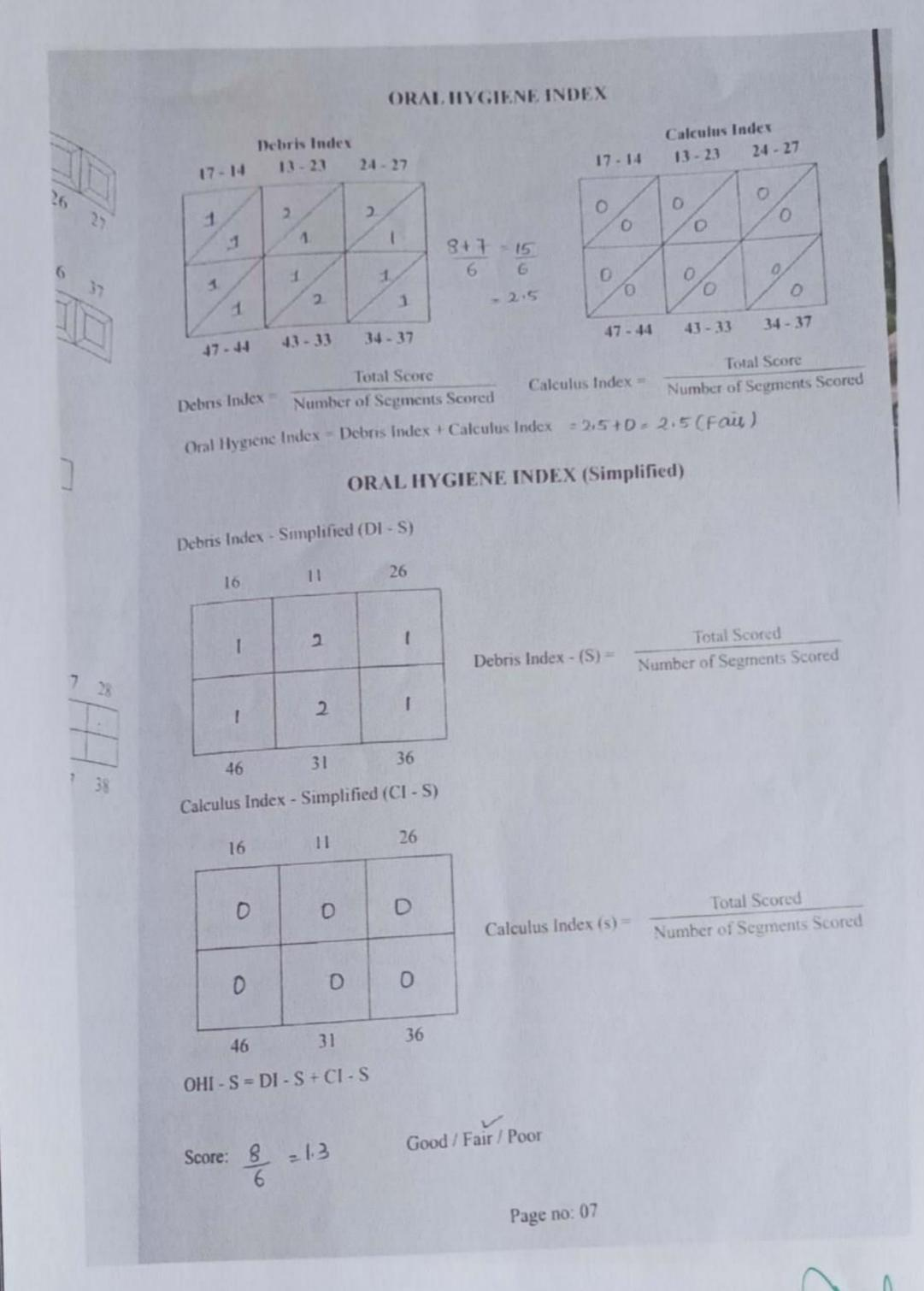




Scanned with SMITH Scanner







PRINCIPAL MNR Dental College & Hospital MNR Nagar, Narsapur Road, SANGAREDDY Dist-502 294 (T.S.)

Emergency -

Preventive notified 0.2 % chlosheridine mouth was twice daily

Curative -Advised oral prophytixus

Restorative

Surgical -

Maintenance - Patient is recalled after 6 months for Evaluation of oval hygiene.

#### XIV. Levels of Prevention:

1. Patient is advised to Brush twice a day with a Primary Level -

Health Promotion - Audidated tooth parte

2. Patient is asked to consume vegetables non-sticty too, 3 Patient is asked to visit dentist regularly items 1. Advised 0.2% chlishexidine mouth-wash daily

Specific Protection

Secondary Level-

Early diagnosis and prompt treatment - 1. Advised scaling

Tertiary Level -

Disability Limitation

Rehabilitation:

Treatment done : oral prophylaxis done

INR Dental College & Hospital MNR Nagar, Narsapur Road, SANGAREDBY Bist-502 284 (E.S.)

Emergency -

Prevenine - Advised 0.2 % chlothesidine mouth wash twice daily

Advised oral prophyboxis Curative -

Restorative -

Surgical -

Maintenance - Patient is recalled after 6 months for Evaluation of oral hygiene.

### XIV. Levels of Prevention:

1. Patient is advised to Brush twice a day with a Primary Level -

fluoridated tooth parte Health Promotion -

2. Patient is asked to consume vegetables non-sticky foo, 3 Patient is asked to visit dentist regularly terms 1. Advised 0.2% chlathexidine mouth-wash daily

Specific Protection

Secondary Level-Early diagnosis and prompt treatment - 1. Advised scaling

Tertiary Level -

Disability Limitation

Rehabilitation:

Treatment done : oral prophytaxis done

MNR Dental College & Hospital MNR Nagar, Narsapur Road, BANGAREDDY Dist.-502 294 (T.S.)

Emergency -

Preventive Advised 0,2 % chlothexidine mouth was twice daily

Curative Advised oral prophybriu

Restorative

Surgical -

Maintenance - Patient is recalled after 6 months for Evaluation of oval hygiene.

### XIV. Levels of Prevention:

1. Partient is advised to Brush twice a day with a Primary Level -

fluoridated tooth paste Health Promotion -

2. Patient is asked to consume vegetables non-sticky foo,
3. Patient is asked to visit dentist regularly terms
-1. Advised 0.2% chlothexidine mouth-wash daily

Specific Protection

Secondary Level-

Early diagnosis and prompt treatment - 1. Advised scaling

Ternary Level -

Disability Limitation

Rehabilitation:

Treatment done : oral prophylaxis done

MNR Dental College & Hospital MNR Nagar, Narsapur Road, SANGAREDDY Dist. 502 294 (T.S.)

Emergency

Preventine Advised as I chlotheridine mouth wash twice daily

Advised oral prophybriu

Restorative

Surgical -

Mammenance - Patient is recalled after 6 months for Evaluation of Oval hygiene.

#### XIV. Levels of Prevention:

1. Patient is advised to Brush twice a day with a Primary Level -

fluoridated tooth parte Health Promotion -

2. Patient is asked to consume vegetables non-sticky foo,
3. Patient is asked to visit dentist regularly items
1. Advised 0.2% chlothexidine mouth-wash daily

Secondary Level-

Early diagnosis and prompt treatment - 1. Advised scaling


Tertiary Level -

**Disability Limitation** 

Rehabilitation:

Treatment done : oral prophylaxis done

MNR Dental College & Hospital MNR Magar, Narsapur Road, SANGAREDDY Dist.-502 294 (T.S.)



PRINCIPAL

MNR Dental College & Hospital

MNR Nagar, Narsapur Road,

MNR Nagar, Narsapur Road,

SANGAREDDY Dist. 502 294 (15.4)

OP. NO: 2112140001

Patient's Name: M. Tirurnal Reddy

Date and Place of Birth: 05 -06-1972, Hydralad

Age: 4948 Sex: male

Date: 14-12 -2021

Religion: Hindu

Education: 5th Standard

Occupation: Duiver

Total Income of Family: 20,000x12 = 2,40,000 | Arrum Percapita Income: 2,40,000 = 60,000

Address: Hino: 3-21/A, prashanth nagar colony Filmnagar, Hyduatad Contact No. 9670248723

1. Chief Complaint: Patient came for general check-up

II. History of Present Illness:

III. Past History:

Medical History: Diabetes 1 31 on medication since 1 month

Dental History: 1 St will

IV. Family History:

No aclevant history

· Marital Status: Maried

· Pregnancy:

· Number of Children:

PRINCIPAL MNR Dental College & Hospital MNR Nagar, Narsapur Road, DEDDY Diet E02-294 (T.S.)

Page no: 01